Up to date as of December 02, 2022

Country Focal Points

| Operational Focal Point | Political Focal Point |
|--|---|
| Dr. Kelvin Michael George | Hon. Simon Stiell |
| Director | Minister for Climate Resilience, the Environnment, Forestry, Fisheries, Disaster Management and Information |
| Ministry of Finance, Planning, Economic Development and Physical Development | Ministry for Climate Resilience |

GEF-8 Allocations and Commitments

Grenada has utilized 0 percent of its STAR resources and has **\$8 million available for use** out of its \$8 million allocation. This utilization rate is lower than the average of GEF countries standing at 0.8 percent.

Utilization of STAR resources

Each dot represents the share of allocated STAR resources utilized by country.

Utilization of resources in \$m by focal area.





Additional GEF resources

The following presents commitments made under additional focal areas, set asides and GEF-managed trust funds. Financing amounts represent the full project financing.


| Type (\$m) | Resources |
|--------------------------|-----------|
| Chemicals and Waste | |
| International Waters | |
| Impact Program Incentive | |
| Enabling Activity | |

| Type (\$m) | Approved | Allocation |
|---------------------------------------|----------|------------|
| Least Developed Countries Fund (LDCF) | | |
| Special Climate Change Fund (SCCF) | | |

GEF-7 Portfolio Progress

Grenada has disbursed 0 percent or \$0 million out of its \$1.1 million active GEF-7 commitments in national projects.

Distribution of GEF-7 projects by status

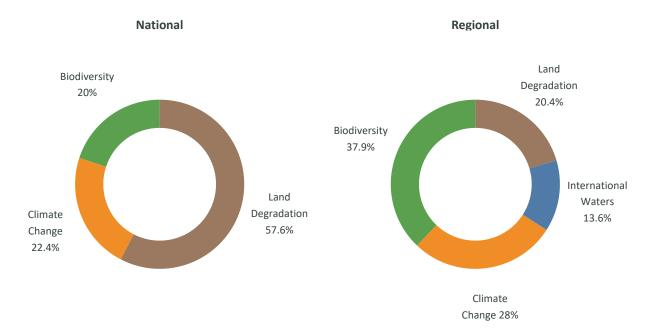


Portfolio of Ongoing Projects


Portfolio of projects across GEF-managed Trust Funds

| | Number | GEF financing (\$m) | Co-financing ratio (1:X) |
|--------------------------------|--------|---------------------|--------------------------|
| GEF TRUST FUND | | | |
| National projects | 3 | 4.9 | 4.1 |
| Regional projects | 14 | 187.2 | 2.2 |
| GEF-MANAGED TRUST FUNDS | | | |
| LDCF projects | 0 | 0.0 | |
| SCCF projects | 0 | 0.0 | |

Distribution by Focal Area



Distribution by Agency



Progress

| | Key indic | ators | Projects rated Moderately Satisfactory or above | | | | | | |
|-------------------|-----------------------|--------------------|---|--------------------------|--|--|--|--|--|
| | Disbursement rate (%) | Average age (year) | Implementation progress (%) | Development outcomes (%) | | | | | |
| National projects | 13 | 2 | 0 | 0 | | | | | |
| Regional projects | 16 | 6 | 100 | 86 | | | | | |

List of projects by status

| | | | | | | | | | Dates | Tim | e to (in nu | mber of years |) | Ra | tings | |
|-------------|------------|---------------------|----------------------------|----------------------------|-------------------------|---------------------|-------------------------------|----------------------|----------------------------------|------------------|-------------|-------------------|-----------------|--------------------|-----------------|-------------------------|
| GEFID | Type | Trust fund/phase | National or Regional | GEF financing amount | Focal area | Lead Agency | Status | PIF Approval | CEO Endorsement / Approval | 1st Disbrst. | MTR | Terminal Eval. | Fin. Closure | Implm. Progress | Dvp. Outcome | Disbrst. rate (%) |
| OceanInve | st Caribb | ean | | | | | | | | | | | | | | |
| 10557 | FSP | GEF - 7 / GET | Regional | 10,000,000 | International Waters | UNEP | PIF Rejected | | ·· | | | | | | | |
| Demonstra | ation of a | Caribbean Me | chanism Tov | ward Establishm | nent of a SIDS-SIDS | S Green-Blue Econ | omy Knowledge Trans | fer Hub | | | | | | | | |
| 10992 | MSP | GEF - 7 / GET | Regional | 1,776,484 | Land Degradation | UNEP | CEO PIF Cleared | | | | | | | | | ** |
| Enhancing | Land Ma | nagement and | Strengtheni | ing Ecosystem R | tesilience for Integ | grated Landscape F | Restoration and Clima | te-Resilient Food Sy | stems in Carriacou, Gre | nada | | | | | | |
| 10980 | MSP | GEF - 7 / GET | National | 863,242 | Land Degradation | UNEP | CEO PIF Cleared | | | | | | | | | |
| Global Pro | | | intries with | the Shift to Elec | | | | | | | | | | | | |
| 10114 | PFD | GEF - 7 / GET | Global | 50,137,922 | Climate Change | UNEP | Council Approved | 2019-05-14 | | | | | | | | |
| Assessmen | nt of Capa | city Building N | leeds and Co | ountry Specific I | Priorities | | | | | | | | | | | |
| 1585 | EA | GEF - 2 / GET | National | •• | Biodiversity | UNDP | Council Approved | 2002-03-20 | | | | | | | | ** |
| Building Ca | apacity fo | r Conducting \ | /ulnerability | and Adaptation | n Assessments in t | the Caribbean Reg | ion | | | | | | | | | |
| 41 | EA | GEF - 2 / GET | Regional | | Climate Change | UNDP | Council Approved | 1999-12-23 | | | | | | | | |
| Caribbean | BluEFin (| Caribbean Blu | e Economy F | inancing Projec | t) | | | | | | | | | | | |
| 10782 | FSP | GEF - 7 / GET | Regional | 6,000,000 | International Waters | UNEP | CEO Endorsement Pending | 2021-05-17 | | | | | | | | |
| Global Bio | diversity | Framework Ea | rly Action Su | ipport (LAC 3) | | | | | | | | | | | | |
| 11025 | EA | GEF - 7 / GET | Regional | 1,917,811 | Biodiversity | UNDP | CEO Endorsement Cleared | | | | | | | | | |
| Strengther | ning natio | nal-level instit | utional and | professional ca | pacities of country | y Parties towards | enhanced UNCCD mor | itoring and reporti | ng – GEF 7 EA Umbrella | II | | | | | | |
| 10960 | EA | GEF - 7 / GET | Global | 1,954,338 | Land Degradation | UNEP | CEO Endorsement Cleared | | | | | | | | | |
| GEF SGP 71 | th Operat | ional Phase - S | trategic Imp | lementation us | ing STAR Resource | es mainly in LDCs a | and SIDs (Part 3) | | | | | | | | | |
| 10655 | FSP | GEF - 7 / GET | Global | 43,937,623 | Multi Focal Area | UNDP | CEO Endorsement Cleared | 2020-11-09 | 2022-06-03 | | | | | | | |
| Acceleratir | ng the int | roduction of lo | w-emission | and climate-res | silient electric mol | bility in Grenada | | | | | | | | | | |
| 10629 | MSP | GEF - 7 / GET | National | 1,050,917 | Climate Change | UNEP | CEO Endorsement Cleared | 2022-05-06 | | | | | | | | |
| Support to | Preparat | ion of the Fou | rth National | Biosafety Repo | rts to the Cartage | na Protocol on Bio | safety - ASIA-PACIFIC, | GRULAC, CENTRAL | . AND EASTERN EUROPE | REGIONS | | | | | | |
| 10639 | EA | GEF - 7 / GET | Global | 1,424,500 | Biodiversity | UNEP | Under Implementation | | | | | | | Satisfactory | Satisfactory | 40 |
| CSIDS-SOIL | CARE Ph | ase1: Caribbea | ın Small Islaı | nd Developing S | States (SIDS) multi | country soil mana | gement initiative for I | ntegrated Landscap | e Restoration and clima | te-resilient foo | d systems | | | | | |
| 10195 | FSP | GEF - 7 / MTF | Regional | 8,155,205 | Multi Focal Area | FAO | Under Implementation | 2019-05-14 | 2021-09-23 | 2.6 | | | | | | |

GEF Support to UNCCD 2018 National Reporting

Process - Umbrella III

| | | | | | | | | | <u> </u> | | | | | | | |
|-------------|------------|---------------------|----------------------------|----------------------------|------------------------|---------------------|-------------------------|----------------------|----------------------------------|-----------------|-------------|-------------------|-----------------|----------------------------|----------------------------|-------------------------|
| | | | | | | | | 1 | Dates | Tim | e to (in nu | mber of years |) | Ratii | ngs | |
| GEFID | Туре | Trust fund/phase | National or Regional | GEF financing amount | Focal area | Lead Agency | Status | PIF Approval | CEO Endorsement / Approval | 1st Disbrst. | MTR | Terminal Eval. | Fin. Closure | Implm. Progress | Dvp. Outcome | Disbrst. rate (%) |
| 10003 | EA | GEF - 6 / GET | Global | 1,981,735 | Land Degradation | UNEP | Under Implementation | 2018-04-02 | | 0.1 | | | | Satisfactory | Satisfactory | 80 |
| Advancing | Conserva | ation in the Eas | tern Caribbe | ean | | | | | | | | | | | | |
| 9979 | MSP | GEF - 6 / GET | Regional | 1,866,700 | Biodiversity | UNEP | Under Implementation | 2019-09-25 | | 0.3 | | ** | | Moderately Satisfactory | Moderately Satisfactory | 25 |
| CReW+: Ar | n Integrat | ted Approach t | o Water and | Wastewater M | lanagement Using | Innovative Solution | ons and Promoting Fin | ancing Mechanisms | s in the Wider Caribbea | n Region | | | | | | |
| 9601 | FSP | GEF - 6 / GET | Regional | 14,943,938 | Multi Focal Area | IADB | Under Implementation | 2017-11-30 | 2019-11-14 | 2.5 | 4.3 | | | Satisfactory | Satisfactory | 30 |
| Climate Re | silient Ag | griculture for Ir | tegrated Lar | ndscape Manag | gement | | | | | | | | | | | |
| 9577 | FSP | GEF - 6 / GET | National | 3,659,775 | Multi Focal Area | UNDP | Under Implementation | 2017-05-25 | 2019-05-06 | 2.8 | | | | Unsatisfactory | Unsatisfactory | 16 |
| Preventing | COSTS o | f Invasive Alier | Species (IA | S) in Barbados | and the OECS Cour | ntries | | | | | | | | | | |
| 9408 | FSP | GEF - 6 / GET | Global | 3,747,945 | Biodiversity | UNEP | Under Implementation | 2016-06-09 | 2018-04-23 | 2.2 | 4.6 | | | Satisfactory | Moderately Satisfactory | 73 |
| Sustainable | e Energy | for the Eastern | Caribbean (| (SEEC) Program | J | | | | | | | | | | | |
| 5312 | FSP | GEF - 5 / GET | Regional | 3,013,698 | Climate Change | IADB | Under Implementation | 2013-06-20 | 2015-09-15 | 4.5 | 7.3 | | | Satisfactory | Satisfactory | 62 |
| | | | stems Mana | - | bbean Small Island | | | | | | | | | | | |
| 4932 | FSP | GEF - 5 / GET | Regional | 20,722,571 | Multi Focal Area | UNEP | Under Implementation | 2012-06-07 | 2015-04-14 | 4.9 | •• | •• | | Moderately Satisfactory | Moderately Satisfactory | 46 |
| | - | | | ation to the UNI | | | | | | | | | | | | |
| 4794 | FSP | GEF - 5 / GET | Global | 7,210,000 | Climate Change | UNEP | Under Implementation | 2012-06-07 | 2013-03-06 | 1.3 | | | | Not Rated | Not Rated | 61 |
| | • | | • | - | n Using STAR Resou | | | | | | | | | | | |
| 4678 | FSP | GEF - 5 / GET | Global | 72,851,267 | Multi Focal Area | UNDP | Under Implementation | 2013-04-12 | 2013-05-09 | -1.8 | | | | | | |
| Support to | GEF Eligi | ible Parties (LD | Cs & SIDs) fo | or the Revision | of the NBSAPs and | Development of I | Fifth National Report | to the CBD - Phase 1 | 1 | | | | | | | |
| 4513 | FSP | GEF - 5 / GET | Global | 6,798,000 | Biodiversity | UNEP | Under Implementation | 2011-11-09 | 2012-01-18 | 0.2 | 3.6 | | | Satisfactory | Satisfactory | 86 |
| Energy for | | ble Developme | nt in Caribb | ean Buildings | | | | | | | | | | | | |
| 4171 | FSP | GEF - 4 / GET | Regional | 4,859,000 | Climate Change | UNEP | Under Implementation | 2010-03-17 | 2012-08-26 | 2.9 | 6.8 | 12.5 | | | | |
| Enabling G | renada to | o Prepare its In | itial Nationa | ıl Communicati | ion in Response to | its Commitments | to UNFCCC | | | | | | | | | |
| 527 | EA | GEF - 2 / GET | National | 184,370 | Climate Change | UNDP | Under Implementation | 1998-08-27 | | | | | | | | |
| Developme | ent of Mi | namata Initial | Assessments | s (MIA) in the C | aribbean (Antigua | and Barbuda, Dor | minica, Grenada, St. V | incent and the Grei | nadines) | | | | | | | |
| 9865 | EA | GEF - 6 / GET | Regional | 600,000 | Chemicals and Waste | UNEP | Project Implemented | 2017-07-17 | | 0.2 | | | | | | |
| Support to | Eligible I | Parties to Prod | uce the Sixth | ո National Repo | ort to the CBD (6NF | ₹ - LAC-II) | | | | | | | | | | |
| 9840 | MSP | GEF - 6 / GET | Global | 1,501,500 | Biodiversity | UNDP | Project Implemented | 2017-06-01 | | 0.5 | | 3.1 | | | | |
| Caribbean | Regional | Oceanscape P | roject | | | | | | | | | | | | | |
| 9451 | FSP | GEF - 6 / GET | Regional | 6,300,000 | Multi Focal Area | World Bank | Project Implemented | 2016-06-09 | 2017-07-05 | 1.7 | 3.6 | 5.6 | | Not Rated | Not Rated | 94 |
| Support to | Preparat | tion of the Thir | d National B | iosafety Repor | ts to the Cartagena | a Protocol on Biosa | afety - GRULAC and CE | EE REGIONS | | | | | | | | |
| | MSP | GEF - 6 / | Regional | 1,152,950 | Biodiversity | UNEP | Project | 2015-05-10 | | 0.3 | | 5.1 | | | | |

| | | | | | | | | | Dates | Tim | e to (in nu | mber of years | ;) | Ratings | | |
|------------|----------|---------------------|----------------------------|----------------------------|-------------------------|-------------------|------------------------|---------------------|----------------------------------|------------------|-------------|-------------------|-----------------|--------------------|-----------------|-------------------------|
| GEFID | Type | Trust fund/phase | National or Regional | GEF financing amount | Focal area | Lead Agency | Status | PIF Approval | CEO Endorsement / Approval | 1st Disbrst. | MTR | Terminal Eval. | Fin. Closure | Implm. Progress | Dvp. Outcome | Disbrst. rate (%) |
| Advancing | the Nag | oya Protocol in | Countries o | f the Caribbear | n Region | | | | | | | | | | | |
| 5774 | MSP | GEF - 5 / GET | Regional | 1,826,000 | Biodiversity | UNEP | Project Implemented | 2015-07-22 | | 0.6 | 2.2 | 4.7 | •• | | | |
| Climate Cl | nange Ad | aptation in the | Eastern Car | ibbean Fisherie | s Sector | | | | | | | | | | | |
| 5667 | FSP | GEF - 5 / SCCF | Regional | 5,460,000 | Climate Change | FAO | Project Implemented | 2014-03-21 | 2016-01-20 | 2.9 | 6.2 | 7.9 | | Satisfactory | Satisfactory | 99 |
| Catalyzing | Impleme | entation of the | Strategic Ac | tion Programm | e for the Sustaina | ble Management o | of Shared Living Marin | ne Resources in the | Caribbean and North Br | azil Shelf Large | Marine Ec | osystems (CIV | ILE+) | | | |
| 5542 | FSP | GEF - 5 / GET | Regional | 12,500,000 | International Waters | UNDP | Project Implemented | 2013-11-07 | 2015-03-03 | 1.6 | 5.0 | 7.4 | | | | |
| - | - | - | | • | | | thin and Around Prot | | | | | | | | | |
| 5069 | FSP | GEF - 5 / GET | National | 3,031,666 | Multi Focal Area | UNDP | Project Implemented | 2012-11-15 | 2014-09-15 | 2.2 | 5.4 | 8.8 | •• | | | |
| • • | _ | | • | | - | Reporting Process | | | | | | | | | | |
| 4829 | FSP | GEF - 5 / GET | Global | 2,830,000 | Land Degradation | UNEP | Project Implemented | 2012-06-07 | 2012-07-16 | 0.3 | •• | 7.1 | | | | |
| - | | | | | ning of Sustainabl | | | 2004.00.24 | | | | 0.0 | | | | |
| 3512 | MSP | GEF - 3 / GET | National | 0 | Land Degradation | UNDP | Project Implemented | 2004-09-21 | | | | 8.0 | | •• | | •• |
| _ | • | • | - | • | | ribbean Sub-regio | | | | | | | | | | |
| 2967 | FSP | GEF - 4 / GET | Regional | 5,972,493 | Biodiversity | UNEP | Project Implemented | 2008-04-24 | 2011-04-05 | 3.5 | 5.7 | 10.7 | | •• | | •• |
| | | - | | | n Marine Ecosyste | | | | | | | | | | | |
| 3858 | FSP | GEF - 4 / GET | Regional | 8,750,000 | Biodiversity | World Bank | Financially Closed | 2009-06-24 | 2011-07-11 | 3.1 | 5.2 | 8.0 | 7.9 | | | |
| | | | | | mental Managem | | Financially. | 2004 02 20 | | | | | 0.2 | | | |
| 2065 | EA | GEF - 3 / GET | National | 200,000 | Multi Focal Area | UNDP | Financially Closed | 2004-02-20 | | | •• | | 8.3 | | | |
| | - | | - | - | pacity Building in | | Financially. | 2002 44 24 | | | | | 11.1 | | | |
| 1879 | EA | GEF - 3 / GET | National | 100,000 | Climate Change | UNDP | Financially Closed | 2002-11-21 | | | | | 11.1 | | | |
| _ | | | | | | | - | | ent Protection through t | he Electronic M | edia | | | | | |
| 1310 | MSP | GEF - 2 / GET | Regional | 998,062 | Multi Focal Area | UNDP | Financially Closed | 2001-07-10 | | | | 3.1 | 7.4 | | | |
| • | _ | | | | • | | ates of the Caribbean | | | | | | | | | |
| 1254 | FSP | GEF - 3 / GET | Regional | 13,782,691 | Waters | UNEP | Financially Closed | 2004-05-21 | 2005-02-17 | 0.9 | 5.4 | 8.0 | 11.9 | •• | | •• |
| | | eas and Associa | | | | | | | | | | | | | | |
| 1204 | FSP | GEF - 3 / GET | Regional | 3,700,000 | Biodiversity | World Bank | Financially Closed | 2004-03-22 | 2004-04-18 | 1.0 | 4.1 | 7.9 | 7.9 | | | |
| | | reaming Adapt | | | | | | | | | | | | | | |
| 1084 | FSP | GEF - 2 / GET | Regional | 5,000,000 | Climate Change | World Bank | Financially Closed | 2001-12-07 | 2003-03-23 | 1.7 | 4.7 | 7.8 | 8.0 | | | |
| | _ | | Shared Marin | | | | em (CLME) and Adjac | • | | | | | | | | |
| 1032 | FSP | GEF - 4 / GET | Regional | 7,008,116 | International Waters | UNDP | Financially Closed | 2007-11-16 | 2008-04-10 | 1.0 | 4.2 | 5.7 | 8.2 | | | |
| Caribbean | Renewa | ble Energy Dev | elopment Pr | ogramme | | | | | | | | | | | | |

| | | | | | | | | | Dates | Tim | e to (in nu | mber of years |) | R | atings | |
|-------------|------------|-------------------------|----------------------------|----------------------------|-------------------------|--------------------|-----------------------|----------------------|----------------------------------|-----------------|-------------|-------------------|-----------------|--------------------|-----------------|-------------------------|
| GEFID | Туре | Trust fund/phase | National or Regional | GEF financing amount | Focal area | Lead Agency | Status | PIF Approval | CEO Endorsement / Approval | 1st Disbrst. | MTR | Terminal Eval. | Fin. Closure | Implm. Progress | Dvp. Outcome | Disbrst. rate (%) |
| 840 | FSP | GEF - 2 / GET | Regional | 3,726,000 | Climate Change | UNDP | Financially Closed | 2000-07-01 | 2004-02-19 | | 6.5 | 11.0 | 12.7 | | | |
| Dry Forest | Biodivers | sity Conservati | on | | | | | | | | | | | | | |
| 815 | MSP | GEF - 2 / GET | National | 723,000 | Biodiversity | World Bank | Financially Closed | 2000-06-29 | | 2.8 | | 8.5 | 7.3 | | | |
| Developm | ent of a N | lational Biodiv | ersity Conse | ervation Strategy | y, and Action Plar | and Country Repo | ort to the CBD | | | | | | | | | |
| 470 | EA | GEF - 1 / GET | National | 133,520 | Biodiversity | UNDP | Financially Closed | 1998-04-16 | | | | | 18.2 | | | |
| A Participa | tory App | roach to Mana | iging the Env | vironment: An I | nput to the Inter- | American Strategy | for Participation (IS | P) | | | | | | | | |
| 178 | MSP | GEF - 1 / GET | Regional | 695,000 | Multi Focal Area | UNEP | Financially Closed | 1997-07-31 | | 0.4 | | 2.7 | 4.1 | | | |
| Caribbean | Planning | for Adaptatio | n to Global (| Climate Change | (CARICOM) | | | | | | | | | | | |
| 105 | EA | GEF - 1 / GET | Regional | 6,500,000 | Climate Change | World Bank | Financially Closed | 1995-05-04 | 1997-02-09 | 2.0 | 4.4 | 7.4 | 7.8 | | | |
| Ship-Gene | rated Wa | ste Manageme | ent | | | | | | | | | | | | | |
| 59 | FSP | Pilot Phase / GET | Regional | 12,500,000 | International Waters | World Bank | Financially Closed | 1992-12-01 | 1992-12-01 | 3.4 | 5.9 | 11.0 | 11.8 | •• | | |
| Global Pro | gramme | to Support Cou | untries with | the Shift to Elec | tric Mobility - Ad | ldendum | | | | | | | | | | |
| 10544 | - | GEF - 7 / GET | Global | | - | UNEP | Dropped | 2020-05-19 | | | | | | | | |
| CROP: Blue | e Prosper | ity Initiative (V | Vaste2Energ | gy) | | | | | | | | | | | | |
| 9269 | FSP | GEF - 6 / GET | Regional | 16,900,000 | Multi Focal Area | World Bank | Dropped | | | | | •• | •• | •• | | |
| An Integra | ted Appro | oach for Transf | ormational | and Resilient Ec | osystem Services | Including Food Pro | duction through Su | stainable Land and F | orest Management in th | e Caribbean | | | | | | |
| 9074 | FSP | GEF - 6 / GET | Regional | 7,826,484 | Multi Focal Area | UNEP | Dropped | | | | | ** | ** | | | |
| GEF SGP Fi | fth Opera | ational Phase - | Implementi | ing the Program | Using STAR Reso | urces II_1 | | | | | | | | | | |
| 5588 | FSP | GEF - 5 / GET | Global | 0 | Multi Focal Area | UNDP | Dropped | | •• | | | •• | | | | |
| GEF SGP Fi | fth Opera | ational Phase- | Implementir | ng the Program | Using STAR Resor | urces II | | | | | | | | | | |
| 5428 | FSP | GEF - 5 / GET | Global | 0 | Multi Focal Area | UNDP | Dropped | | | | | | | | | |
| GEF SGP Fi | fth Opera | ational Phase- | Implementir | ng the Program | Using STAR Resor | urces II_1 | | | | | | | | | | |
| 5422 | FSP | GEF - 5 / GET | Global | 0 | Multi Focal Area | UNDP | Dropped | | | | | | | | | |
| BS Implem | entation | of National Bi | osafety Fran | neworks in Carib | bean Sub Region | Countries of Baha | mas, Belize, Grenad | a, Guyana and Surina | ime in the Context of a I | Regional Projec | t | | | | | |
| 3735 | FSP | GEF - 4 / GET | Regional | 2,628,450 | Biodiversity | UNEP | Dropped | | | | | | | | | |
| Manageme | ent of Ris | ks to Sustainal | bility of Coas | stal Aquifers in t | the Carribean SID | S (MoRSCA) | | | | | | | | | | |
| 2957 | FSP | GEF - 3 / GET | Regional | 5,000,000 | International Waters | UNEP | Dropped | | | | | ** | ** | | | |
| Preventing | Land De | gradation in Sı | mall Island E | cosystems in th | e Caribbean | | | | | | | | | | | |
| 2449 | FSP | GEF - 3 / GET | Regional | 6,000,000 | Land Degradation | UNEP | Dropped | | | | | | | | | |

| | | | | | | | | | Dates | Tim | e to (in nu | mber of years | 5) | R | atings | _ |
|-------|------|---------------------|----------------------------|----------------------------|---------------------|-------------|---------|--------------|----------------------------------|-----------------|-------------|-------------------|-----------------|--------------------|-----------------|-------------------------|
| GEFID | Type | Trust fund/phase | National or Regional | GEF financing amount | Focal area | Lead Agency | Status | PIF Approval | CEO Endorsement / Approval | 1st Disbrst. | MTR | Terminal Eval. | Fin. Closure | Implm. Progress | Dvp. Outcome | Disbrst. rate (%) |
| 1345 | FSP | GEF - 2 / GET | Regional | 0 | Multi Focal Area | UNDP | Dropped | | | | | | | | | |